





## Disclaimer

#### **DISCLAIMER**

To the maximum extent permitted by law, no representation, warranty or undertaking, express or implied, is made and, to the maximum extent permitted by law, no responsibility or liability is accepted by Sunstone or any of its officers, employees, agents or consultants or any other person as to the adequacy, accuracy, completeness or reasonableness of this Presentation. To the maximum extent permitted by law, no responsibility for any errors or omissions from this Presentation whether arising out of negligence or otherwise is accepted.

This Presentation contains general information about Sunstone Metals Limited (Sunstone) which is in the business of exploring for minerals which is a speculative and risky venture. It does not purport to contain all the information that a prospective investor may require. The Presentation should not be considered as an offer or invitation to subscribe for or purchase of any securities in Sunstone and no agreement to subscribe for securities will be entered into on the basis of this Presentation. Potential investors should conduct their own investigation and analysis and should check the accuracy, reliability, and completeness of the information provided and obtain independent and specific advice from appropriate professional advisors.

#### FORWARD-LOOKING STATEMENTS

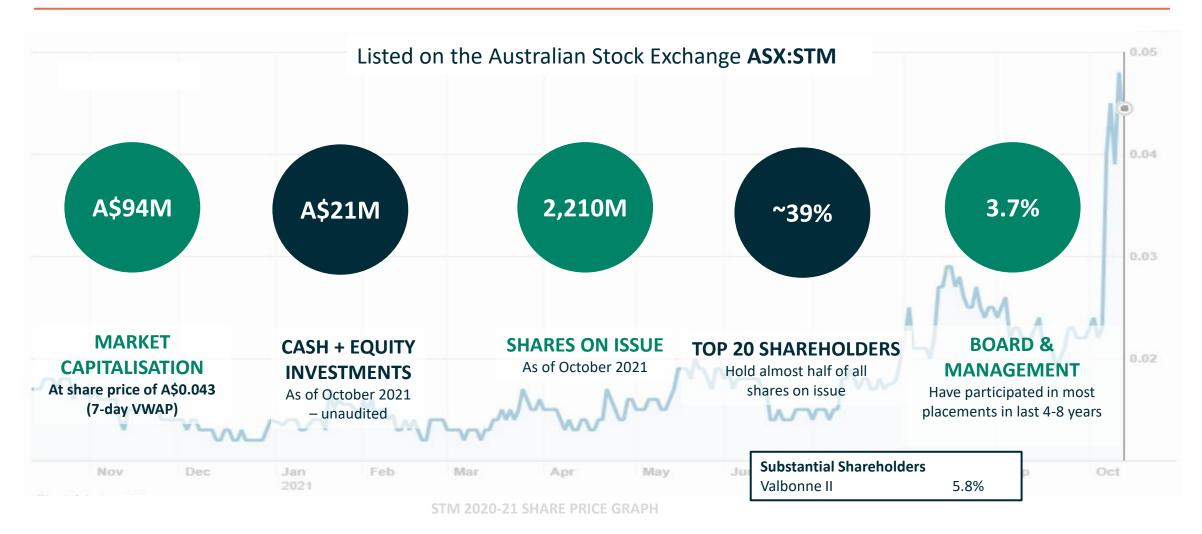
This Presentation includes certain statements that may be deemed "forward-looking statements". All statements in this Presentation, other than statements of historical facts, that address future activities and events or developments that Sunstone expects, are forward looking statements.

Although Sunstone believes the expectations expressed in such forward-looking statements are based on reasonable assumptions, such statements are not guarantees of future performance and actual results or developments may differ materially from those in the forward-looking statements. Factors that could cause actual results to differ materially from those in forward-looking statements include market prices, continued availability of capital and financing, and general economic, market or business conditions.

Investors are cautioned that any such statements are not guarantees of future performance and that actual results or developments may differ materially from those projected in forward-looking statements.



## Corporate





# Investment Highlights

#### Sunstone is undervalued

- Market Capitalisation = ~A\$100 mill
- Equity Investments + Cash = ~A\$21 mill
- Delivering Enterprise Value of Ecuador exploration projects = ~A\$80 mill we would argue, this is grossly undervalued for the early stages
  of what could be a significant discovery at the El Palmar project

#### Sunstone holds 51%, and is acquiring 100%, of the El Palmar gold-copper porphyry project in northern Ecuador

- Through a Staged Acquisition Agreement based on cash payments linked to milestones (US\$300,000 payment to move to 70%, US\$2mill to go from 70 to 100%)
- The project is located in northern Ecuador, in the same regional belt as the giant Cascabel copper-gold porphyry deposit, and Llurimagua copper-moly porphyry deposit
- Sunstone has drilled 4 holes so far, all mineralised
- Assays for Holes EPDD001 and part of EPDD002 have delivered a significant gold-copper porphyry discovery with considerable upside
- o 3-D modelling of ground magnetic data is guiding exploration drilling. Gold and copper mineralisation correlate with magnetic rocks
- Soil sampling in progress to help define additional targets

#### Sunstone owns 87.5% of the Bramaderos Gold-Copper Project in southern Ecuador

- The Bramaderos Project has delivered ore grade intercepts of gold and copper, from surface, in the Brama porphyry system. Phase 2 drilling in progress, leading to a mineral resource estimate in early 2022
- O There remains 5 additional highly ranked porphyry gold-copper systems all of which are mineralised and only partially tested



### **Ecuador**

### Building an exploration and mining sector

New President Guillermo Lasso is supporter of responsible mining. New Minister for Energy and Non-Renewable Resources – Juan Carlos Bermeo, Vice-Minister Mines, Xavier Vera, appointed 2021

Ecuador is managing through the coronavirus pandemic, with 60% of the population fully vaccinated

Mining is now playing an important part in Ecuadorian economic growth; mineral resources now represent one of Ecuador's top five exports; US\$810 million in exports generated by the mining sector in 2020; yoy to April 2021 (4 months) 127% higher at US\$421 million. Mining products 5.4% of total exports\*, and fourth behind oil, bananas and shrimp. Mining exports growing. \*(by comparison, 61% of exports in Peru are from the mining sector)

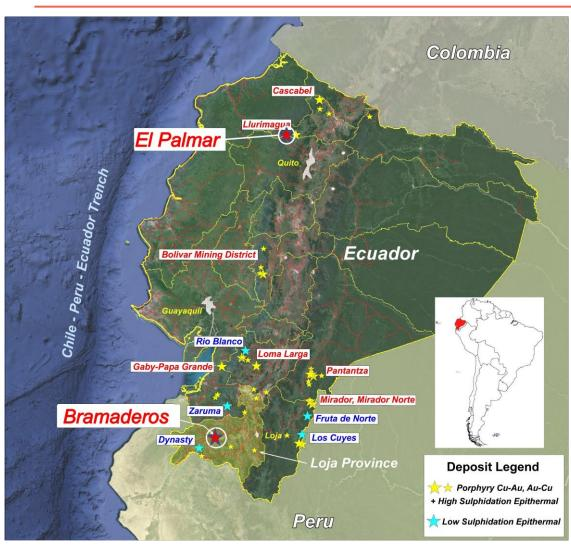
Major global mining companies have a presence in Ecuador – BHP, Newcrest, Anglo American, Fortescue, Hancock, Codelco, Lundin

There will be several very significant gold and copper discoveries and developments in Ecuador over the next few years. Sunstone will be part of that industry growth



### Ecuador

### Exploration and development is active



#### **Fruta del Norte**

Lundin Gold (TSX:LUG)

High grade underground gold mine; Reserve of 20.8Mt at 8.1g/t gold + 11.8g/t silver; 5.4Moz gold In production; 2021 guidance 380,000 - 420,000 ounces gold; AISC US\$800/ounce; 10.4g/t head grade Ecuador's first modern underground gold mine

#### Mirador

EcuaCorriente

Open Pit producing and exporting concentrate; 62,000t copper and 34,000 ounces gold annual production 673Mt at 0.58% copper and 0.19g/t gold

#### Cascabel

SolGold 85%/ Cornerstone 15%

Alpala resource

2,663 Mt @ 0.37% copper and 0.25g/t gold in the Measured and Indicated categories, and 544 Mt @ 0.24% copper and 0.11g/t gold in the Inferred category.

Top of main orebody ~500m below surface

#### **Cangrejos**

Lumina Gold (TSX.V:LUM) 100%

568Mt at 0.55g/t gold and 0.11% copper in the Indicated category, and 476 Mt @ 0.41g/t gold and 0.08% copper in the Inferred category.

#### Llurimagua

Codelco/Enami (Ecuador) JV; 982Mt at 0.89% copper and 0.04% molybdenum (1.55Bt at 0.51% copper)

#### Warintza

Solaris (TSX.V:SLS); small initial resource, huge new drill intersections, 7km x 5km area containing cluster of porphyry systems

SUNSTONE OMETALS

### **Sunstone Metals**

#### Community, Safety and Environment







Sunstone appreciates the strong community support that it has at its projects

Sunstone has active environmental monitoring programs and is involved in various community programs at Bramaderos and El Palmar

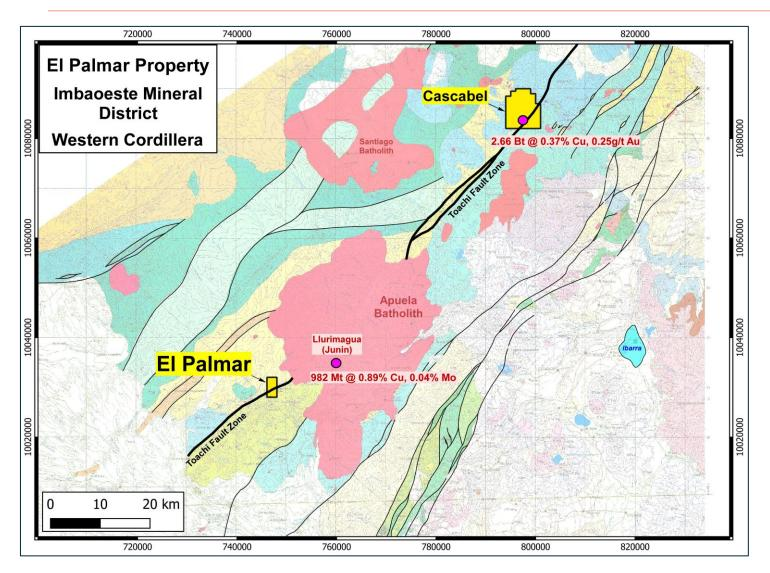
At Bramaderos and El Palmar we have been working with the local communities to assist where possible during the coronavirus pandemic

We have implemented a strict coronavirus operating plan to allow our exploration programs to continue across 2 projects while not compromising local health and safety





#### Northern Ecuador



Prospective for porphyry copper-gold similar to the 2.7Bt Alpala deposit at Cascabel and the 1Bt Llurimagua deposit

Recent discovery holes drilled by Sunstone

#### **EPDD001**:

- 163.55m at 0.71g/t gold and 0.20% copper (1.05g/t gold equivalent\*) from 52.35m
- Within 480.85m at 0.41g/t gold and 0.15% copper
   (0.66g/t gold equivalent\*) from 11.3m

Partial assays from hole **EPDD002** for the interval 250 – 417.5m are:

■ 167.50m at 0.58g/t gold and 0.26% copper (1.02g/t gold equivalent\*) from 250m

See ASX announcement dated 7<sup>th</sup> October 2021

\*AuEq is calculated on a gold and copper basis only, using metals prices at  $28^{th}$  September 2021, being US\$1,750/oz gold, US\$4.29/lb copper using the formula: (gold grade in g/t) + 1.68 \* (Cu grade in %). No metallurgical recoveries have been applied to exploration results.

## Active exploration program









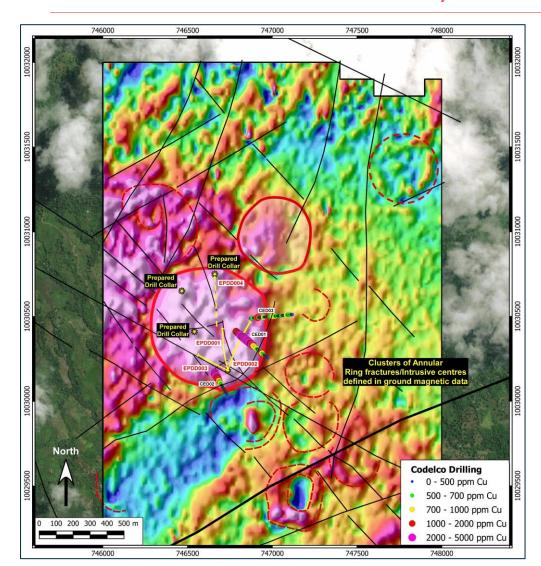
Good access

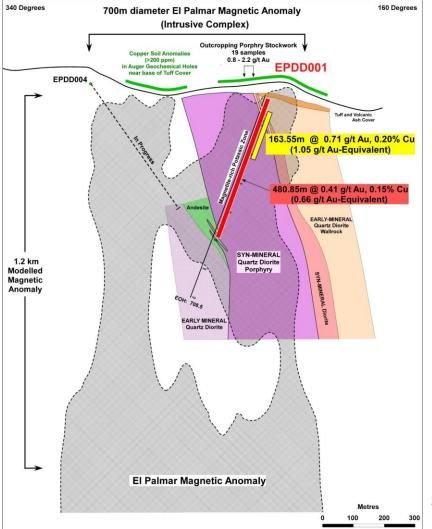
Drilling in progress
One rig at this stage
Soil sampling in progress





### What do the discovery results mean?





We are optimistic that El Palmar could be a large gold copper porphyry deposit

Mineralisation from surface

Very significant vertical extent from magnetic modelling

Copper-gold-silver-magnetic susceptibility all correlate – guides initial exploration


Hints to expect higher copper values elsewhere in system

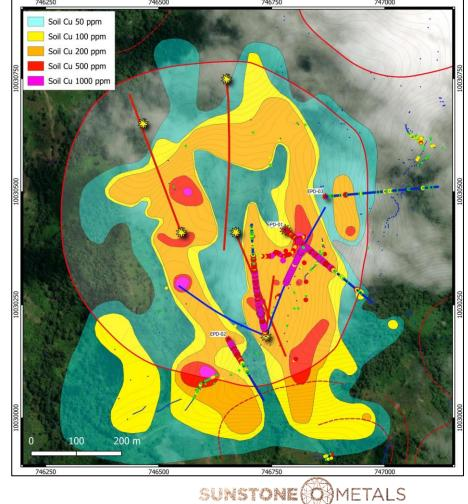


#### Locally outcropping Porphyry but with cover; Auger soil sampling effective

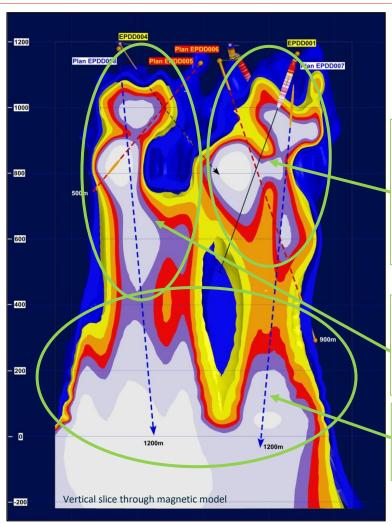








#### Drill targets defined, scale and potential will become evident

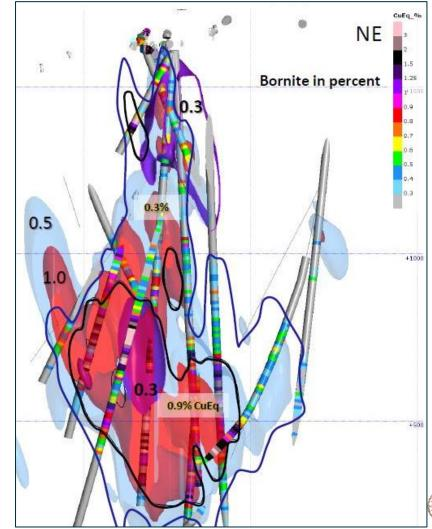


El Palmar – main target; drill holes and vertical slice through magnetic model

Upper 400m of subvertical SE magnetic body shown to be mineralised from assays from holes EPDD001 and 2

Holes EPDD004 and planned EPDD005 testing sub-vertical NW magnetic body

Planned holes EPDD007 and 8 to test deeper targets



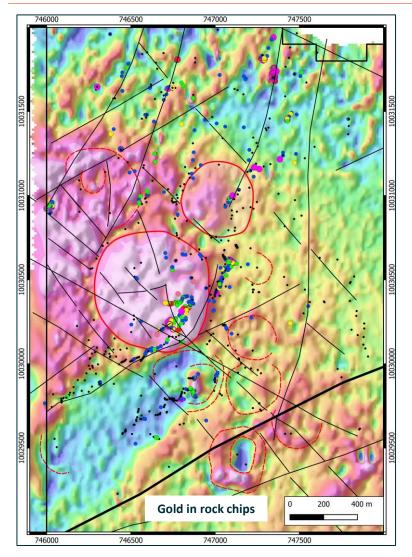
Alpala, Cascabel (SolGold) – x-section of bornite and chalcopyrite-pyrite ratio; and showing CuEq grade domains

(see Garwin, 23 July 2021 GeoHug presentation)

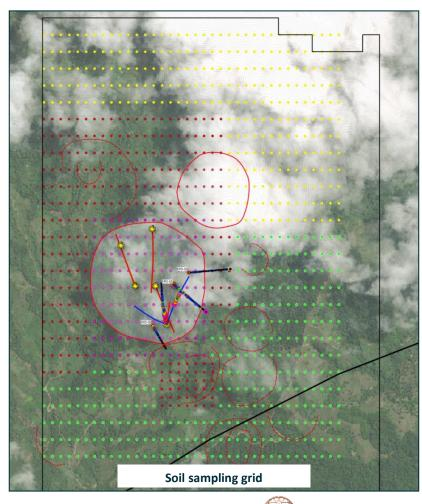
DIAGRAMS AT SAME SCALE



### More than just the main target

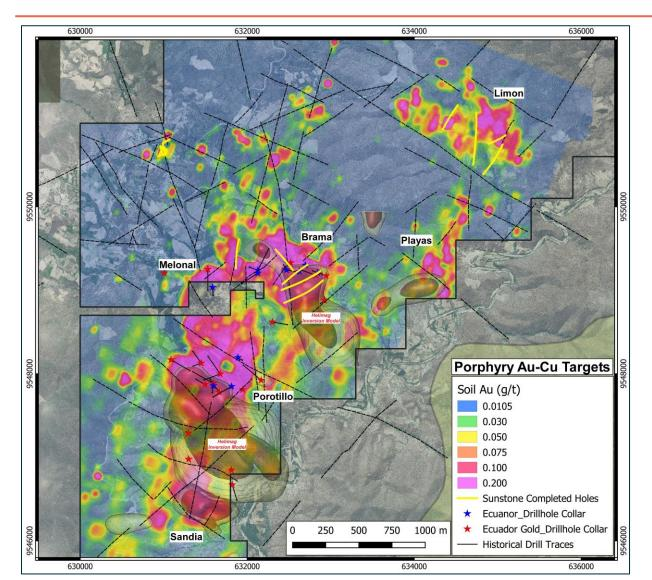


- Magnetics and historical rock chip results identify areas of interest
- 2km long cluster of targets identified to date
- Soil sampling program underway over entire concession
- 4 Additional Porphyry Targets
- 6 Epithermal Targets



# **Bramaderos Project**

### Multiple Targets – Porphyry gold-copper and epithermal silver-gold



6 porphyry gold-copper systems have been identified and all are mineralized

Currently drilling the Brama target

**Brama** – existing drilling; ore grade intercepts

**Limon** – existing drilling; drilled outside edge of porphyry

Playas – no drilling

Melonal – very minor drilling found copper and gold

**Porotillo** – historical drilling, some good grades

Sandia – no drilling

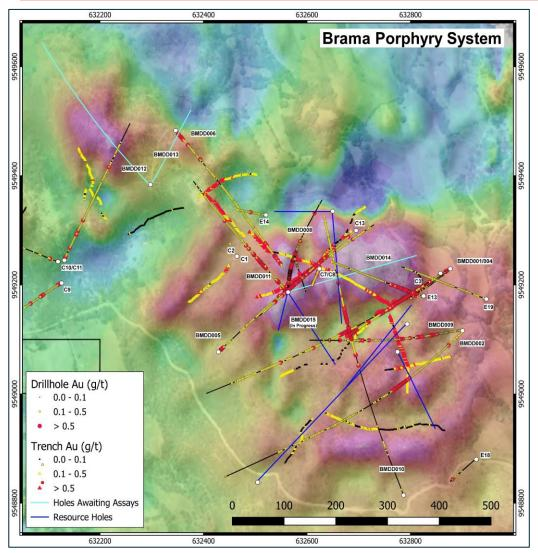
At least 2 known mineralised epithermal gold-silver systems (NE geological extension of Dynasty goldfield)

ON PAGE 15 - AuEq is calculated on a gold and copper basis only, using metals prices at  $28^{th}$  September 2021, being US\$1,750/oz gold, US\$4.29/lb copper using the formula: (gold grade in g/t) + 1.68 \* (Cu grade in %). No metallurgical recoveries have been applied to exploration results.



# Brama Porphyry

## Large gold-copper system at surface

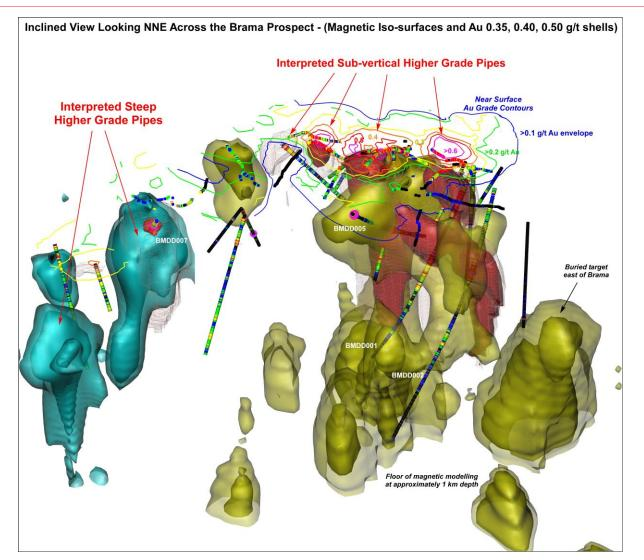


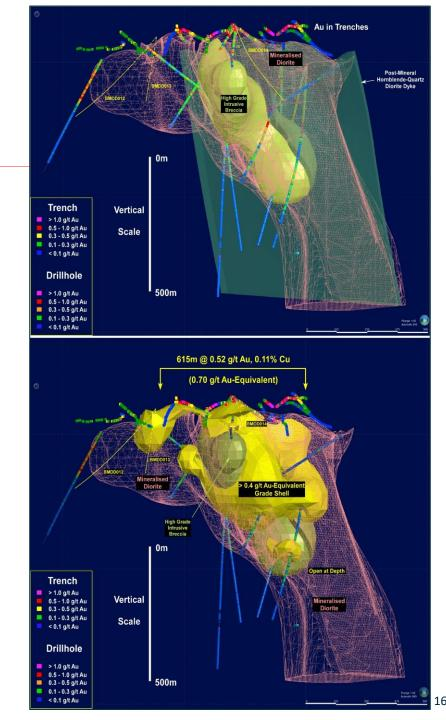
- 13 effective diamond drill holes to date all mineralized, some ore grade
- Longitudinal trench BM14 615.14m at 0.52g/t gold and 0.11% copper (0.7g/t AuEq), including
  - 122.6m at 0.55g/t gold, 0.17% copper (0.84g/t AuEq), and
  - 97m at 0.61g/t gold, 0.16% copper (0.82g/t AuEq), and
  - 179.7m at 0.6g/t gold, 0.09% copper (0.75g/t AuEq)
- BMDD001; 172m at 0.52g/t gold and 0.16% copper (0.79g/t AuEq) downhole, including
  - 96.6m at 0.61g/t gold and 0.18% copper (0.91g/t AuEq), and
- Trench above CURI-03 returned; 140.6m at 0.57g/t gold and 0.15% copper (0.82g/t AuEq), including
  - 68.2m at 0.8g/t gold and 0.18% copper (0.98g/t AuEq)
- BMDD008; drilled a mineralised intrusive breccia intersecting
  - 450m at 0.47g/t gold and 0.1% copper (0.64g/t AuEq), including
  - 84.3m at 0.8g/t gold and 0.11% copper (0.64g/t AuEq)
- BMDD009; **185.3m** at **0.4g/t** gold, **0.15%** copper, **(0.64g/t AuEq)** from 116.8m
- BMDD010; 170.65m at 0.46g/t gold and 0.15% copper. (0.7g/t AuEq) from 311.75m, including
  - 69.6m at 0.65g/t gold, 0.2% copper, (0.97g/t AuEq) from 347m
- BMDD011; 404.8m at 0.32g/t gold, 0.09% copper, (0.46g/t AuEq) from surface, including
  - 51.3m at 0.54g/t gold, 0.07% copper (0.65g/t AuEq) from surface
- BMDD012-016 drilled
- Four remaining holes in this drill program



# Brama Porphyry

## Building tonnes, and testing other targets





## What's Ahead

- ✓ 2021-22 Demonstrate significant upside to El Palmar discovery, no near-term plans for raising capital
- ✓ El Palmar

Q4, 2021

- drilling (2<sup>nd</sup> rig to be added late November),
- assays from holes 2 6,
- expanded soil sampling coverage,
- additional targets defined

#### ✓ Bramaderos

Q4, 2021


• Drilling, 1 rig, 4 holes to drill to prepare for inaugural mineral resource estimate in early 2022 Q1, 2022 – deep penetrating electrical geophysics

#### ✓ Marketing


Regular news flow from El Palmar Proactive Investors coverage and video interviews Increased social media presence Boom in a Room, Oct 15 Mines and Money Connect Online, Oct 19-20 Noosa Festival of Mining, Nov 10-12



### we will leave you with this .....



EPDD001: 304m



0.42 Au / 0.16 Cu


EPDD001 320m.

Coarse-grained bornite along shear zone + actinolite.



EPDD001 225.8m.

Quartz-magnetite-chalcopyrite vein in quartz-chlorite-magnetite-actinolite-epidote-calcite altered porphyry



**EPDD002 256m.** fine-grained diorite with quartz-magnetite veining



EPDD002 332.15m. Sulphide veins in quartz diorite



## Competent Persons Statement

The information in this report that relates to exploration results and exploration targets and results is based upon information reviewed by Dr. Bruce Rohrlach who is a member of the Australasian Institute of Mining and Metallurgy. Dr. Rohrlach is a full-time employee of Sunstone Metals Ltd and has sufficient experience which is relevant to the style of mineralisation and type of deposit under consideration and to the activity which he is undertaking to qualify as a Competent Person as defined in the 2012 Edition of the "Australasian Code for Reporting of Exploration Results, Mineral Resources and Ore Reserves". Dr. Rohrlach consents to the inclusion in the report of the matters based on his information in the form and context in which it appears

